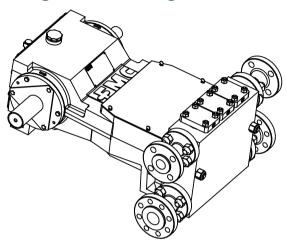
## **FMC** Technologies

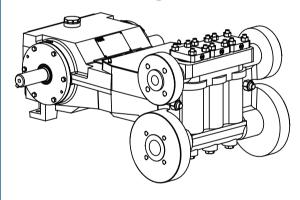
### Mo8 Plunger Pump Data

34 BHP Continuous Duty (45 BHP Intermittent Duty)

### **Forged ISO Drawing**



### **Cast ISO Drawing**



### **Specifications**

Pump Model	Mo8				
Design Standard	API-674, Second Edition				
Configuration	Horizontal Triplex Plunger				
Number of Plungers	3				
Stroke Length	2.0 Inches				
Frame Load Rating	4,450 lbs				
Forged Fluid Cylinder Pressure Rating	10,000 psi				
Cast Fluid Cylinder Pressure Rating	3,000 psi				
Pump Weight (Average)	550 lbs				
Intermittent Duty Speed Rating	600 RPM				
Continuous Duty Speed Rating	450 RPM				
API-674 Max Recommended Speed	450 RPM				
Minimum Speed *	100 RPM				
Mechanical Efficiency	90%				
Lubrication System (Standard)	Splash, Gravity Return				
Lubrication System (Optional)	Pressurized, Motor Driven				
Lube Oil Capacity	1.5 Gallons				
Lube Oil Type	SAE 30				
Maximum Fluid Temperature	200 °F (400 °F Capability)				
Minimum Fluid Temperature	-20 °F (-50 °F Capability)				
Valve Types	Disc Valves, Abrasion Resistant Valves				
* Slower RPM can be achieved with the addition of a pressurized lubrication system					

Forged Fluid End Material	Cast Fluid End Material			
A105 Carbon Steel	Ductile Iron			
A350-LF2 Carbon Steel	Nickel Aluminum Bronze			
316L Stainless Steel	316L Stainless Steel			
2205 Duplex Stainless Steel	2205 Duplex Stainless Steel			
* Special Materials available on requ	act			

Standard Connection Sizes	Suction	Discharge			
Mo8o6-Mo8o8	1.5	0.75			
Mo8o9-Mo82o	2.0	1.5			
Mo815-Mo820	2.5	1.5			
* NPT Connections Available					

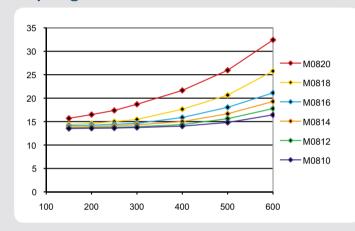
- Consult FMC for specific exceptions to API-674 and NACE standards.
- · Consult FMC for any application where inlet pressures will exceed 10% of rated discharge pressure.
- Horsepower based on 90% mechanical efficiency. Actual application horsepower requirements can be calculated using the equation: BHP = (GPM \* PSI) / (1714 \* 0.90)
- Direction of rotation is the top of the crankshaft towards the fluid head.

Customer Service (800) 772-8582 2825 W. Washington St. Stephenville, TX 76401 www.FMCPumps.com

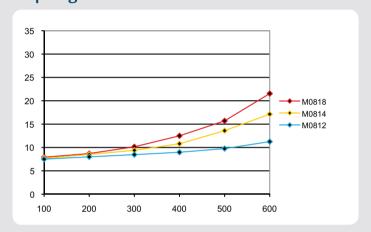
#### Mo8 Performance Table

Pump Model	Plunger	Displacement	Maximum	Pump Capacity (GPM) @ Input Speed (RPM)						
	Diameter (in)	(GAL/REV)	Pressure (PSI)	100 RPM	200 RPM	300RPM	400RPM	450RPM	500RPM	600RPM
Mo8o6	0.750	0.0115	10,000	1.2	2.3	3.5	4.6	5.2	5.8	6.9
Mo807	0.875	0.0156	7,400	1.6	3.1	4.7	6.2	7.0	7.8	9.4
Mo8o8	1.000	0.0204	5,650	2.0	4.1	6.1	8.2	9.2	10.2	12.2
Mo810	1.250	0.0319	3,620	3.2	6.4	9.6	12.8	14.4	16.0	19.1
Mo812	1.500	0.0459	2,520	4.6	9.2	13.8	18.4	20.7	23.0	27.5
Mo814	1.750	0.0625	1,850	6.3	12.5	18.8	25.0	28.1	31.3	37.5
Mo816	2.000	0.0816	1,420	8.2	16.3	24.5	32.6	36.7	40.8	49.0
Mo818	2.250	0.1033	1,120	10.3	20.7	31	41.3	46.5	51.7	62.0
Mo820	2.500	0.1275	915	12.8	25.5	38.3	51.0	57-4	63.8	76.5

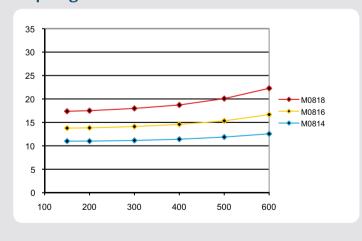
# Mo8 NPSHr values for Disc Valves with 2-springs



# Mo8 NPSHr values for AR Valves with 1-spring



# Mo8 NPSHr values for Disc Valves with 1-spring



#### Mo810 - Mo820

Stiff Disc Valve Springs = 5263970 and 5263971

#### Mo810 - Mo820

Standard Disc Valve Spring = 5263970

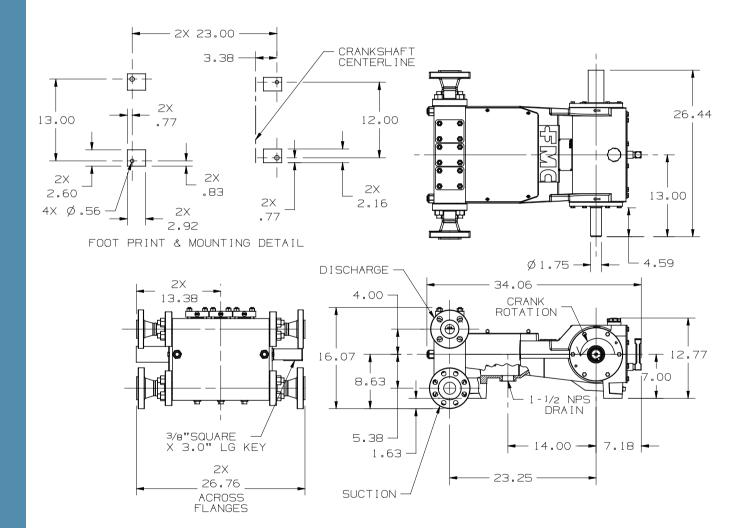
- · Pump capacities shown are based on 100% volumetric efficiency.
- FMC recommends NPSHa (available) exceeds NPSHr (required) by 5 feet of water.
- Take special consideration when calculating NPSHa. Recalculate NPSHa after pump model has been selected for more
- NPSHr values are in feet of water. If you are pumping a different liquid than water, convert the required NPSH from water to the liquid being pumped by dividing the published NPSHr value by the specific gravity of the liquid being pumped.
- FMC published NPSHr values are based on test data collected on specific pumps at the factory and are estimated values. Actual NPSHr values for an ordered pump can only be determined by a factor test. For NPSH critical applications, contact the factory for additional information and request an NPSHr test performed on your pump before shipment.

### **FMC**Technologies

### Mo8 Plunger Pump Data

34 BHP Continuous Duty (45 BHP Intermittent Duty)

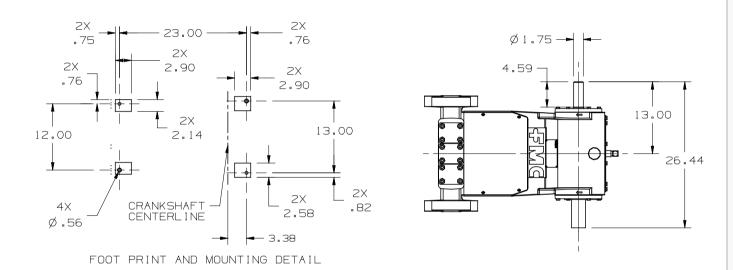
### **Forged Pump Engineering Dimensional Outline**

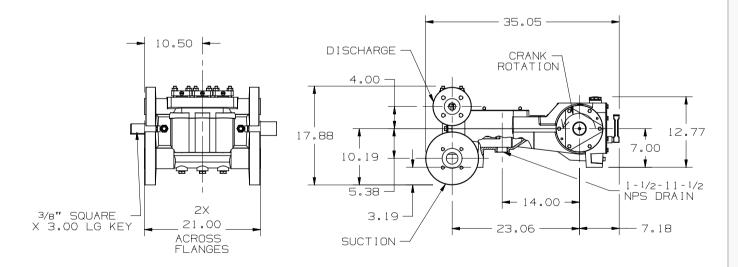


### Mo8 Plunger Pump Data

34 BHP Continuous Duty (45 BHP Intermittent Duty)

### **Cast Pump Engineering Dimensional Outline**





- Dimensions shown are for general sizing purposes and should not be used of construction. Contact FMC for actual dimensions of pump ordered.
- FMC reserves the right to modify this information without prior notice.
- Pump drawing dimensions in inches.